जय भगवान शर्मा

कार्यपालक निदेशक (विधी एवं कंपनी सचिव)

Jai Bhagwan Sharma Executive Director (Legal & Company Secretary)

राष्ट्रीय केमिकल्स एण्ड फर्टिलाइजर्स लिमिटेड

(भारत सरकार का उपक्रम)

ईस्टर्न एक्सप्रेस हाइवे,

सायन, मुंबई-400 022.

"प्रियदर्शिनी"

साथ बढ़ें समुध्दि की ओर



Rashtriya Chemicals and Fertilizers Limited

(A Government of India Undertaking) Let us grow_together

"Priyadarshini", Eastern Express Highway, Sion, Mumbai - 400 022.

CIN - L24110MH1978GOI020185

दूरध्वनी / Tel.: (Off.): (022) 2404 5024 • ई-मेल / E-mail : jbsharma@rcfltd.com • वेबसाईट / Website : www.rcfltd.com

RCF/CS/Stock Exchanges /2022

Date: April 28,2022

The Corporate Relations Department BSE Limited Department of Corporate Services Phiroze Jeejeebhoy Towers, Dalal Street, Mumbai – 400001.	The Listing Department National Stock Exchange of India Limited Exchange Plaza, 5th Floor, Plot No.C/1, G Block, Bandra Kurla Complex, Bandra(East), Mumbai- 400 051.
Script Code: 524230/959872/973742	Script Code: RCF EQ ISIN : INE027A07012/INE027 A08010

Sub: Intimation of schedule of Institutional Investor meet Rashtriya Chemicals and Fertilizers Limited ("Company").

In terms of Regulation 30, 51 and Regulation 46 and Schedule III, Part A and other applicable provisions of the Securities and Exchange Board of India (Listing Obligations and Disclosure Requirements) Regulations, 2015, as amended, read with corresponding circulars and notifications issued thereunder, Stock Exchange(s) are hereby informed that the Company will be participating in non-deal roadshows and shall be meeting prospective investors from April 29, 2022 to May 10,2022.

A copy of the corporate presentation for the road show is attached. Furthermore, the aforesaid information and the corporate presentation of the Company are disseminated on the website of the company i.e. <u>www.rcfltd.com</u>.

Note: The date(s) of the Roadshow is subject to change. Changes may happen due to exigencies on the part of investor/ Company. Investors may meet the Company official(s) for any further follow up discussions.

This is for your information and records.

Yours faithfully, For Rashtriya Chemicals and Fertilizers Limited

J.B. Sharma Executive Director Legal and Company Secretary

Rashtriya Chemicals and Fertilizers

150

100

50



Limited

Corporate Presentation April, 2022

Disclaimer



THIS PRESENTATION ("PRESENTATION") IS NOT AN OFFER TO SELL ANY SECURITIES OR A SOLICITATION TO BUY ANY SECURITIES OF RASHTRIYA CHEMICALS and FERTILIZERS LIMITED (THE "COMPANY"). The material that follows is a Presentation of general background information about the Company's activities as at the date of the Presentation. It is information given in summary form and does not purport to be complete and it cannot be guaranteed that such information is true and accurate. This Presentation does not constitute a prospectus, offering circular or offering memorandum or an offer, or a solicitation of any offer, to purchase or sell, any shares and should not be considered as a recommendation that any investor should subscribe for or purchase any of the Company's equity shares.

This Presentation includes statements that are, or may be deemed to be, "forward-looking statements". These forward-looking statements can be identified by the use of forward-looking terminology, including the terms "believes", "estimates", "anticipates", "projects", "expects", "intends", "may", "will", "seeks" or "should" or, in each case, their negative or other variations or comparable terminology, or by discussions of strategy, plans, aims, objectives, goals, future events or intentions. These forward-looking statements include all matters that are not historical facts. They appear in a number of places throughout this Presentation and include statements regarding the Company's intentions, beliefs or current expectations concerning, amongst other things, its results or operations, financial condition, liquidity, prospects, growth, strategies and the industry in which the Companyoperates.

By their nature, forward-looking statements involve risks and uncertainties because they relate to events and depend on circumstances that may or may not occur in the future. Forward-looking statements are not guarantees of future performance including those relating to general business plans and strategy of the Company, its future outlook and growth prospects, and future developments in its businesses and its competitive and regulatory environment. No representation, warranty or undertaking, express or implied, is made or assurance given that such statements, views, projections or forecasts, if any, are correct or that the objectives of the Company will be achieved. The Company's actual results of operations, financial condition and liquidity, and the development of the business sector in which the Company operates, may differ materially from those suggested by the forward-looking statements contained in this Presentation. In addition, even if the Company's results of operations, financial condition and liquidity, and the development of the industry in which the Company operates, are consistent with the forward-looking statements contained in this Presentation, those results or developments may not be indicative of results or developments in subsequent periods.

The Company, as such, makes no representation or warranty, express or implied, as to, and does not accept any responsibility or liability with respect to, the fairness, accuracy, completeness or correctness of any information or opinions contained herein. The information contained in this Presentation, unless otherwise specified is only current as of the date of this Presentation. The Company assumes no responsibility to publicly amend, modify or revise any forward looking statements, on the basis of any subsequent development, information or events, or otherwise. This presentation has been prepared based on the information available in the public domain and internal management information and estimate. The information contained herein is subject to change without notice and past performance is not indicative of future results.

This document is a Presentation and is not intended to be a "prospectus" or "offer document" (as defined or referred to, as the case may be, under the Companies Act, 2013). This presentation is strictly confidential and may not be copied or disseminated, in whole or in part, and in any manner or for any purpose. No person is authorized to give any information or to make any representation not contained in or inconsistent with this presentation and if given or made, such information or representation must not be relied upon as having been authorized by any person. Failure to comply with this restriction may constitute a violation of the applicable securities laws. This presentation is not intended for distribution or publication in the United States. Neither this document nor any part or copy of it may be distributed, directly or indirectly, in the United States. The distribution of this document in certain jurisdictions may be restricted by law and persons in to whose possession this presentation comes should inform themselves about and observe any such restrictions. By reviewing this presentation, you agree to be bound by the foregoing limitations. You further represent and agree that (i) you are located outside the United States and you are permitted under the laws of your jurisdiction to receive this presentation or (ii) you are located in the United States and are a "qualified institutional buyer" (as defined in Rule 144A under the Securities Act of 1933, as amended (the "Securities Act").

This presentation is not an offer to sell or a solicitation of any offer to buy the securities of the Company in the United States or in any other jurisdiction where such offer or sale would be unlawful. Securities may not be offered, sold, resold, pledged, delivered, distributed or transferred, directly or indirectly, in to or within the United States absent registration under the Securities Act, except pursuant to an exemption from, or in a transaction not subject to, the registration requirements of the Securities Act and in compliance with any applicable securities laws of any state or other jurisdiction of the United States. The Company's securities have not been and will not be registered under the Securities Act.

This document has not been and will not be reviewed or approved by a regulatory authority in India or by any stock exchange in India. This document and its contents should not be forwarded or delivered or transmitted in any manner to any person other than its intended recipient, and should not be reproduced in any manner whatsoever.

The distribution of this Presentation in certain jurisdictions may be restricted by law and persons in to whose possession this Presentation comes should inform themselves about and observe any such restrictions. By reviewing this Presentation, you agree to be bound by the foregoing limitations.

Table of Content

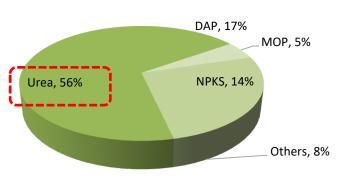


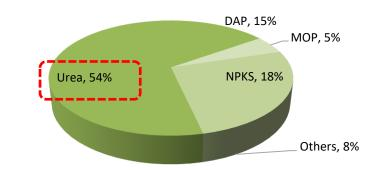


Industry Overview - Urea



Urea Consumption is higher than other nutrients mix & remains the preferred choice of nutrient for more than two decades

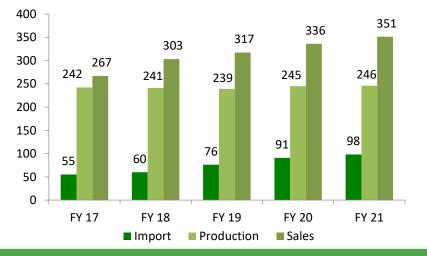




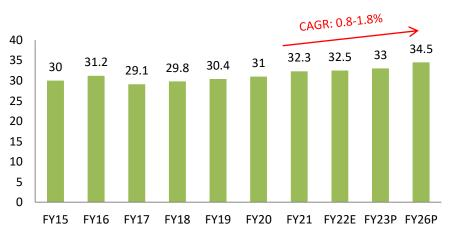
FY 2021

FY 2001





Production, Sales & Import of Urea (Lakh MT)



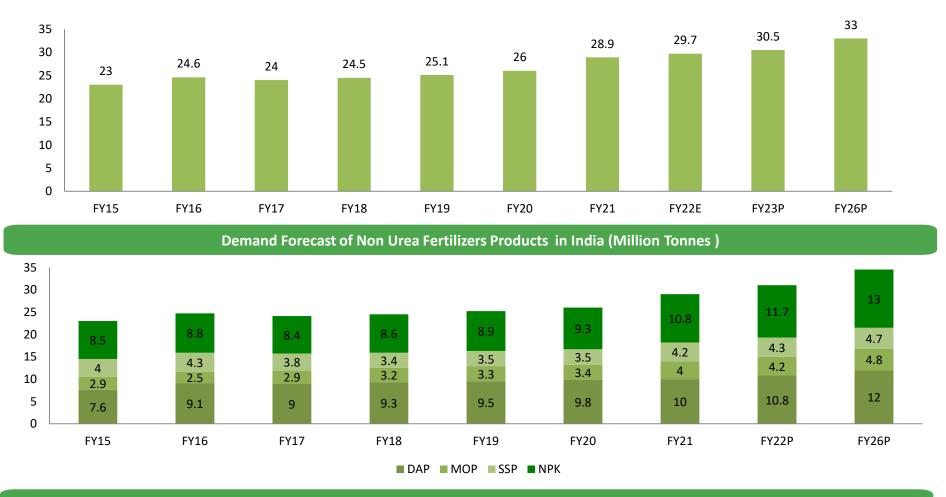
With the demand exceeding the production, India is reliant on Imports to meet the increasing demand

Source: Department of fertilizers, The Fertilizer Association of India

Industry Overview - Fertilizers



Trend & Outlook for Non Urea Fertilizers in India (Million Tonnes)



Demand Forecast for Non-Urea fertilisers is expected to grow at a CAGR of 2.2-3.2% from FY 2021 to FY 2026

Table of Content



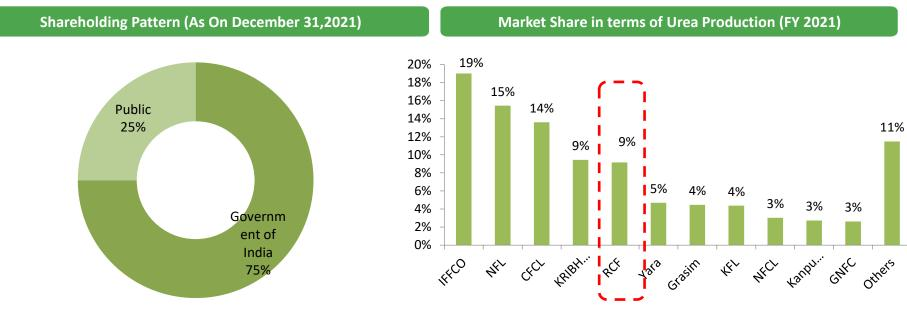


Company Overview (1/2)



Business Description

- Rashtriya Chemicals and Fertilizers Limited ("RCF" or "the Company"), a 'Mini-Ratna', is a leading fertilizers and chemicals manufacturing company with about **75% of its equity held by the Government of India**
- RCF has two operating units, one at Trombay in Mumbai and the other at Thal, Raigad district, about 100 KM from Mumbai
- RCF manufactures Urea, Complex Fertilizers, Biofertilizers, Micro-nutrients, 100 per cent water soluble fertilizers, soil conditioners and a wide range of Industrial Chemicals
- The Company is a household name in rural India with brands 'Ujjwala' (Urea) and 'Suphala' (Complex Fertilizers) which carry a high brand equity
- RCF has countrywide marketing network with more than 5,800 dealers present all over India
- Besides fertilizer products, RCF also produces a large number of industrial chemicals that are important for the manufacture of dyes, solvents, leather, pharmaceuticals and a host of other industrial products

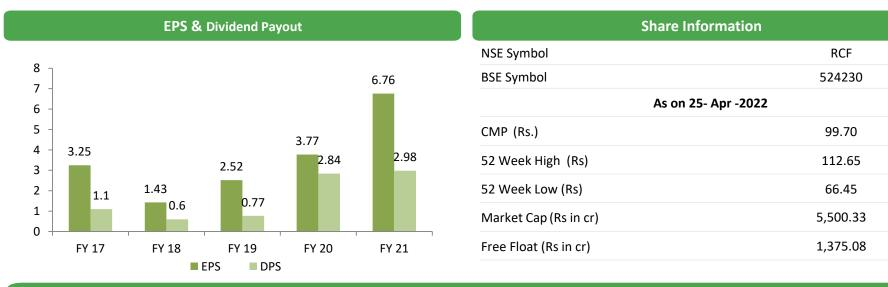


RCF is the 5th largest manufacturer of Urea in India

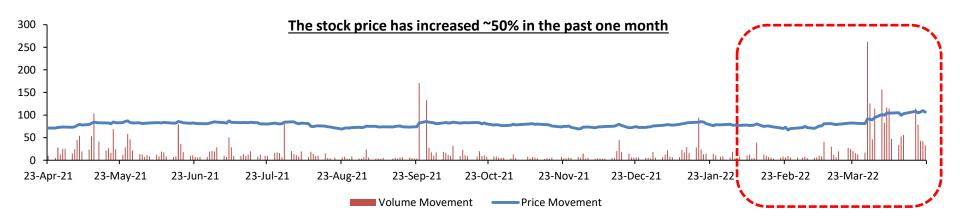
7

Company Overview (2/2)





1 year Price & Volume Movement



Consistent Profit Making and Dividend paying company

Product Portfolio





Business Overview (1/2)



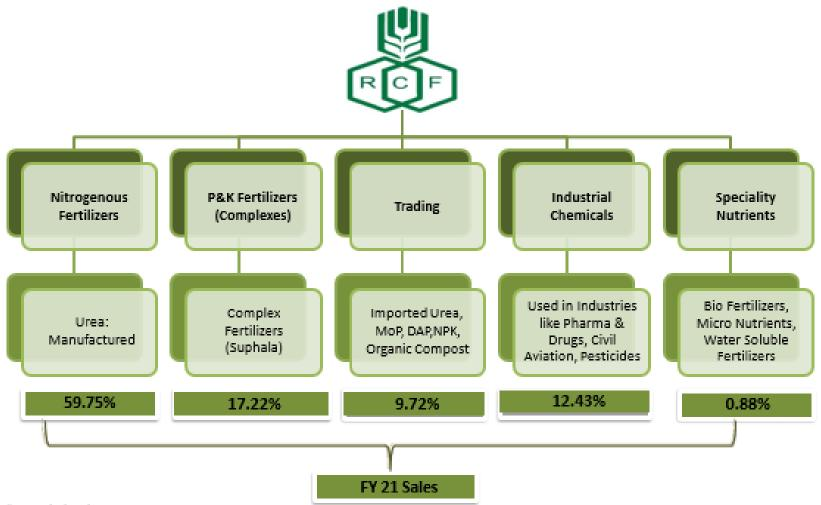
Diversified Product Offerings

- RCF manufactures and markets various fertilizers and Chemicals which have a high degree of brand recall and patronage.
- RCF enjoys a significant market in Urea sector and is sold under the popular brand name "Ujjwala".
- Complex Fertilizers are produced by RCF and sold under the brand name "Suphala".
- Complex fertilizers contain two or three primary plant nutrients of which two primary nutrients are in chemical combination. These fertilisers are usually produced in granular form. eg. Diammonium phosphate, nitrophosphates and ammonium phosphate.
- RCF produces Speciality Nutrients like Bio-Fertilizers (Biola), Micro nutrients (Microla) and water soluble Fertilizers (Sujala).
- RCF also trades in imported fertilizers like Urea, DAP, MOP and other indigenous phosphatic fertilizers like SSP etc.
- RCF produces **industrial chemicals** such as concentrated Nitric Acid, Ammonium Bi-carbonate, Methylamines, AN Melt & Argon etc. which are used in diversified applications



Business Overview (2/2)





ite: % indicates sales by value


Manufacturing Facilities





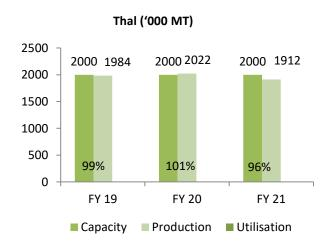
Thal Unit

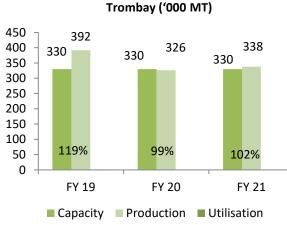
- Large producer of Urea along with Industrial Chemicals located 100 kms south of Mumbai spread across 997 acres (including township)
- Certified for : ISO 9001 (Quality), ISO 14001 (Environment), ISO 50001 (Energy), ISO 45001 (Occupational Health), ISO 27001 (Info. security)
- Manufactures Ammonia, Urea, Methylamines etc.
- Captive power generation capacity of 396,000 MWh



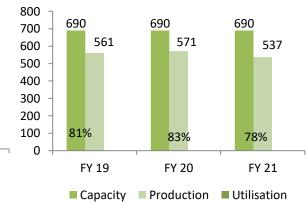
- Multiproduct integrated fertilizers & process chemicals factory in Mumbai spread across 765 acres (including township)
- Certified for : ISO 9001 (Quality), ISO 14001 (Environment), ISO 50001 (Energy), ISO 45001 (Occupational Health), ISO 27001 (Info. security)
- Manufactures Ammonia, Urea, NPK, Nitric Acid, Sulphuric Acid, etc
- Two large plants process Sewage Water resulting In about 15 MLD of treated water from each plant

Efficient Manufacturing facilities with high capacity utilization



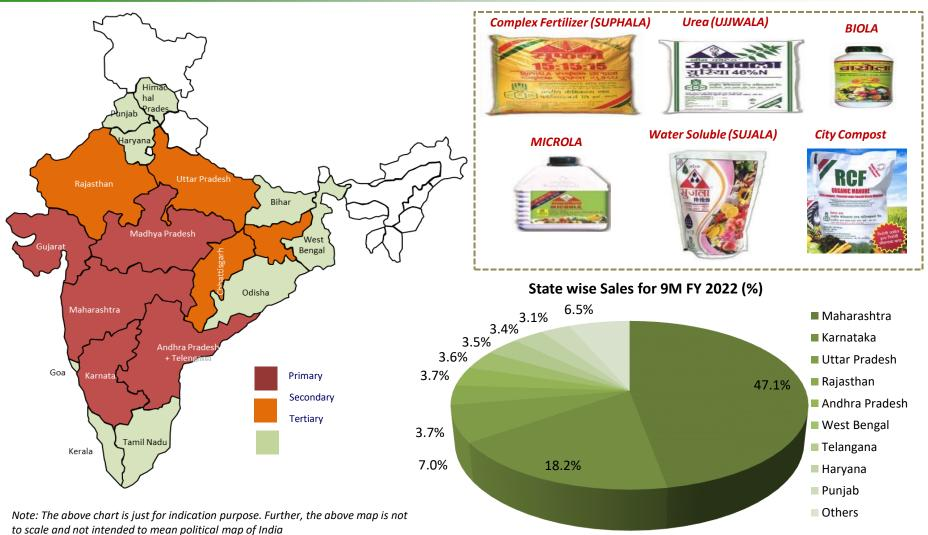


Complex Fertilizers ('000 MT)



Robust Distribution Network

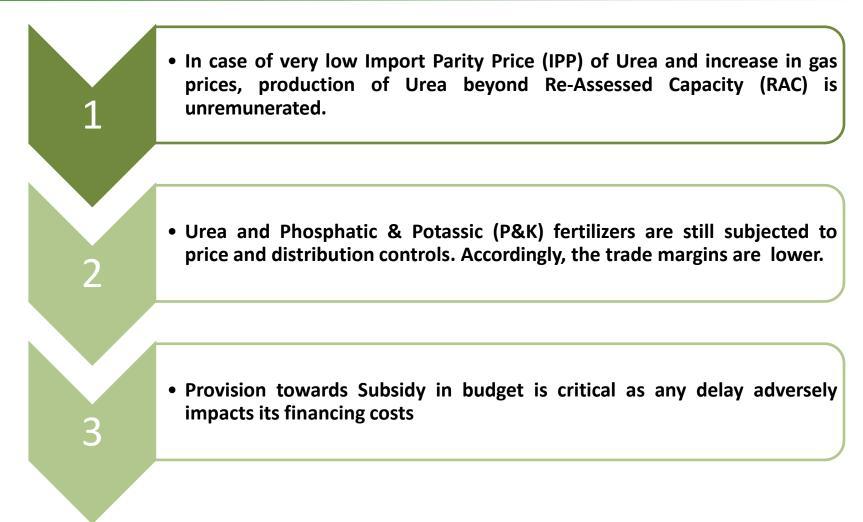




A network of over ~5800 dealers to reach out to farmers across India backed by strong brand equity

Policy Impact





Despite the industry being highly regulated, RCF has been a consistent profit making & dividend paying company

Experienced Management Team



Key Management Personnel



Shriniwas Chandrashekhar Mudgerikar Chairman & Managing Director **Independent Directors**



Nazhat..J.Shaikh Director (Finance)



K. U. Thankachen Director (Marketing)



Shri Milind Madhukar Deo Director(Technical)

Government Nominee Director



Aparna S Sharma Government Nominee Director



Shashi Bala Bharti Independent Director

Department Heads



Chandra Bhushan Pandey Independent Director



Kashee Nath Akela Independent Director



Gopinathan Nair Annilkumar Independent Director

Department	Name	Designation
Co-ordination & CSO	Tushar Bhagwat	Executive Director
HR, Admn & IT	Sunita Shukla	Executive Director
Commercial / HRD	Nuhu H Kurane	Executive Director
Marketing	M. Rizwadkar	Executive Director
Trombay Unit Head	Anil Mathur	Executive Director
Thal Unit Head	R.R Kulkarni	Executive Director
HSE	Siddharth B Potpose	Executive Director
Finance	Anil Dandekar	Executive Director
Legal & Company Secretary	Jai Bhagwan Sharma	Executive Director

Awards & Accolades



Award for Excellence in Safety; Production, Promotion And Marketing Of Biofertilizer, Organic Fertilizer, City Compost Winner; Best Production Performance Award For Complex Fertilizer Plant Special Award-all received in 2021



Award for Award for Promotion & Marketing of Micronutrients in India Winner; Greentech Foundation Award for Energy Conservation; Greentech Foundation- Award for Corporate Governance all received in 2021



Table of Content





Key Highlights



Expansion Initiatives

Coal Gasification Based Ammonia /Urea Plants on a JV basis with GAIL, Coal India & Fertilizer Corporation at an estimated cost of Rs.13277 Crore (RCF equity share is Rs.1184.20 Crore) with a capacity to manufacture 1.27 mn MTPA of Urea.

Revival of Brahmaputra Valley
Fertilizer Corporation Limited –
Namrup Unit. The project entails
setting up an Urea plant (capacity
of 1.27 Million MTPA). The
estimated Project Cost is Rs.7800
Crore RCF share in the said JV is
17%

 Signed MoU for Technology Transfer of Nano Urea (Liquid)
production by IFFCO to RCF Capacity of 1.27 Lakh MT being targeted through Coal gasification based Ammonia /Urea project through its Joint venture at Talcher

- With agricultural growth spurring demand for fertilizers, this plant is expected to be a game changer as it will not only augment domestic capacity but also unleash the potential of our coal reserves ensuring production at low costs
- Further with Government of India considering a special policy for urea produced from this plant and ensuring a Post Tax equity IRR of 12%, the project viability is ensured

Key Highlights



Focus On Improving Efficiency

Nano Urea Project- Signed MoU and Technology Transfer Agreement with IFFCO for setting up of Nano Urea Fertilizer Plant. A diversification strategy. NPK project at Thal : Setting of Brown Field NPK plant with about 4 lakhs MT of NPK. Estimated Project cost Rs. 914.58 crore. Payback period about 6 years.

Installation of Gas Turbine at Trombay (Estimated project cost Rs. 427 crores) Benefits envisaged 0.30 Gcal/MT of Urea and reduction in cost of energy. Payback period 3-4 years. Ammonia V Revamp (KBR Scheme): Estimated project cost 72.75 crore. Benefits envisaged 0.25 Gcal/ MT of Ammonia. Payback period 2-3 years. AN-Melt- Setting up of new plant with capacity of 425 MTPD at an estimated project cost of Rs.180 crore. Payback period - 3-4 years.

Scaled up production of existing An-Melt plant from 1.4 LMT to 1.90 LMT.

Key Highlights



Marketing Initiatives

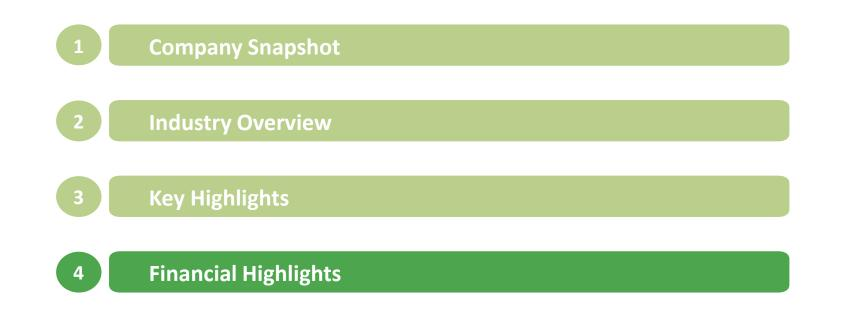
To broaden the reach to Farmers, RCF has set up Model Retail Shops "Kisan Suvidha Kendra". The Company has setup 150 centers.` RCF is also using community radio services of Krishi Vigyan Kendra (KVK) for telecasting farmers education programs.

Plan to increase usage of digital technology to reach more farmers through Mobile App, Facebook, Twitter, Instagram handle & YouTube Channel under the name of "RCF Kisan Manch". Farmer reach through various farm extension activities like field Demonstration, farm magazine - Shetipatrika, celebrating soil testing days etc. Experienced Senior Management Team with Strong Gol Parentage

Pan India Network Backed by Strong Brand Equity

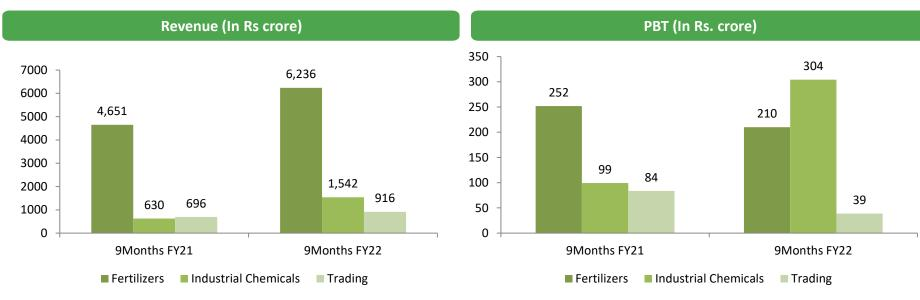
Table of Content



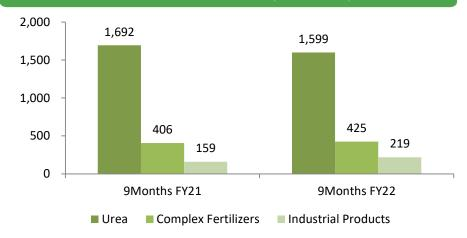


Performance Highlights 9months FY 2022

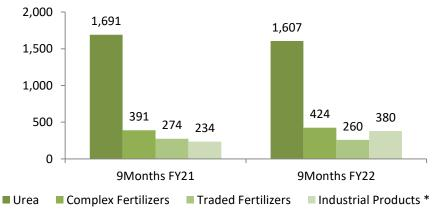




Production Performance (In '000 MT)







*Industrial products includes sale of intermediary products

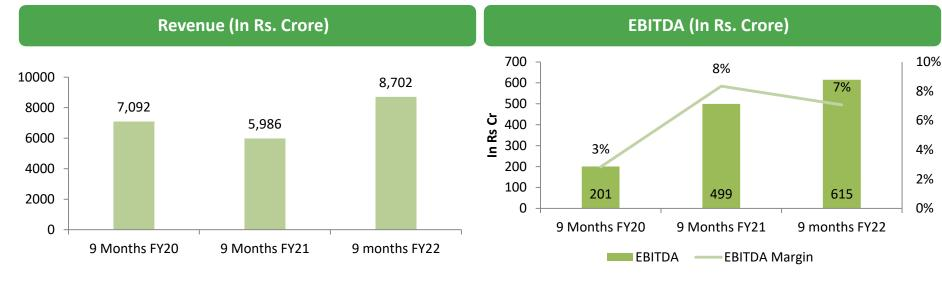
Performance Highlights 9months FY 2022



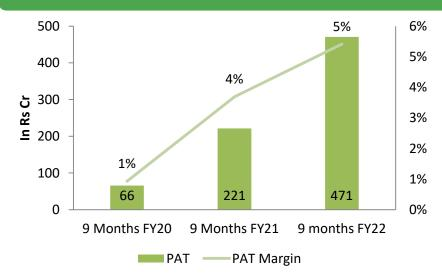
Particulars (In Rs crore)	9 Months EV20	9 Months FY21	9 months FY22 -	Difference	
	9 Months 1 120			Amount	%
Net Sales	7091.95	5985.87	8702.29	2716.42	45%
Total Operating Cost	6891.24	5486.44	8087.16	2600.72	47%
EBITDA	200.71	499.43	615.13	115.7	23%
EBITDA Margin	3%	8%	7%		
D&A	127.3	128.97	136.54	7.57	6%
EBIT	73.41	370.46	478.59	108.13	29%
EBIT Margin	1%	6%	5%		
Interest Expense	157.54	143.91	74.04	-69.87	-49%
Other Income	86.93	85.22	105.67	20.45	24%
Profit/ Loss before exceptional items and tax	2.8	311.77	510.22	198.45	64%
Net Profit / Loss after tax	65.87	221.09	470.81	249.72	113%
Net Profit Margin	1%	4%	5%		

Performance Highlights 9months FY 2022

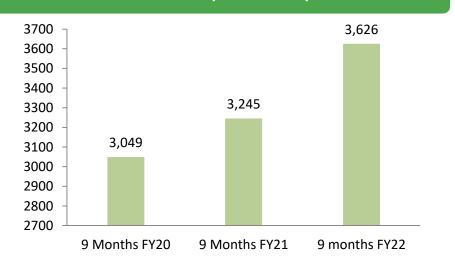




PAT (In Rs. Crore)



Net Worth (In Rs. Crore)



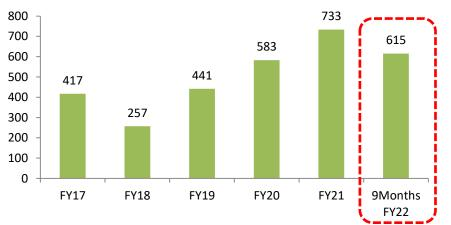
Performance Highlights



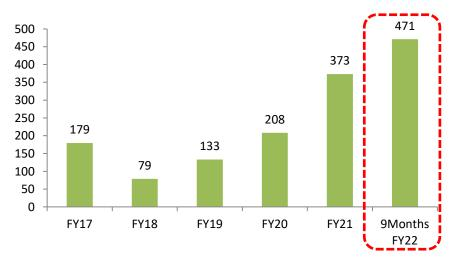


Revenue (In Rs. Crore)

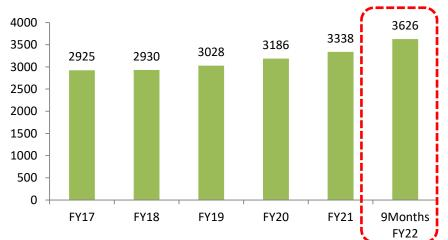
EBITDA (In Rs. Crore)



PAT (In Rs. Crore)



Net Worth (In Rs. Crore)



Performance Highlights FY 2021



Particulars (In Rs. crore)	FY 2017	FY 2018	FY 2019	FY 2020	FY 2021
Net sales	7224.16	7318.63	8885.47	9697.95	8281.18
Operating expenses	-6807.34	-7051.90	-8444.11	-9115.16	-7548.17
EBITDA	416.82	257.73	441.36	582.79	733.01
EBITDA Margin	5.77%	3.64%	4.97%	6.01%	8.85%
Depreciation	-141.1	-137.04	-155.69	-171.04	-174.63
EBIT	275.72	129.69	285.67	411.75	558.38
Interest paid	-93.98	-62.59	-155.85	-237.82	-179.57
Other income	66.99	61.24	81.99	132.65	132.65
Pre-tax profit	24873.	128.34	211.81	303.1	511.46
Тах	-69.47	-49.42	-96.08	5.22	-143.06
Exceptional items	0	0.12	23.44	-100.17	4.71
Adjusted net profit	179.25	78.82	132.92	208.15	373.11
Pat Margin (%)	2.48%	1.08%	1.50%	2.14%	4.53%
EPS (Rs)	3.25	1.43	2.41	3.76	6.80
Networth	2925.02	2929.73	3028.49	3186.27	3338.47
RONW%	6.12	2.68	4.59	6.52	11.25
Total Debt	1659.38	1254.65	3310.58	4668.52	1862.56
Debt/Equity	0.56	0.42	1.09	1.46	0.55

